



FOR THE BEST SELECTION OF THE *ULTRA LINE*,
ORDERS & BOOTH LAYOUTS MUST BE RECEIVED BY
FEBRUARY 3, 2023



HALF VISION SHOWN HERE

ULTRA LINE FEATURES:

- LED Lighting available in:
 - 3000K Yellow
 - 6000K White
- · Aluminum frame
- · Matte white exterior
- · Glass sliding doors with lock
- · Glass sides
- Rear storage area with lock available on half and quarter vision showcases only
- · Available in 4', 5', and 6' lengths and corner cases
- · Available in full, half, and quarter vision
- 41½" high and 20" deep
- Showcases and corner cases are available in full vision, half vision and guarter vision

SIZE		QUANTITY	3000K	6000K	ADVANCED	PRICE FOR ORDERS RECEIVED AFTER	SHOW SITE	TOTAL	
<u> </u>	FULL VISION	HALF VISION	QUARTER VISION			PRICE	02/03/2023	PRICE	
4 FOOT						\$510.00	\$585.00	\$710.00	
5 FOOT						\$510.00	\$585.00	\$710.00	
6 FOOT						\$510.00	\$585.00	\$710.00	
34"CORNER						\$535.00	\$610.00	\$735.00	
48"CORNER						\$555.00	\$630.00	\$755.00	



	SUBTOTAL \$
	8.875% SALES TAX \$
	AMOUNT ENCLOSED \$
COMPANY NAME	
BOOTH NUMBER	

ULTRA LINE ORDERS AND BOOTH LAYOUT DUE BY FEBRUARY 3, 2023

American Fixture & Display Corp.

Phone: (718) 463-2176 • Fax: (718) 463-4302

Email: orders@americanfixture.com • Web: americanfixture.com

Please complete company name, credit card information and booth layout located on the final pages. This is required to process your order.



Designer Line



HALF VISION SHOWN HERE

DESIGNER LINE FEATURES:

- Fluorescent lighting
- Halogen Lighting available for an additional \$50 per showcase
- LED Lighting available for an additional \$85 per showcase
- · Aluminum frame
- · Textured gray formica exterior
- · Mirrored sliding doors with lock
- · Glass sides
- Rear storage area with lock in half and quarter vision only
- Available in 4', 5' and 6' lengths and corner cases
- 39" high and 20" deep
- Showcases are available in full, half and quarter vision
- Corner cases are available in half and quarter vision only

SIZE	FULL VISION	HALF VISION	QUARTER VISION	ADVANCED PRICE	PRICE FOR ORDERS RECEIVED AFTER 02/10/2023	SHOW SITE PRICE	TOTAL
4 FOOT				\$405.00	\$480.00	\$605.00	
5 FOOT				\$405.00	\$480.00	\$605.00	
6 FOOT				\$405.00	\$480.00	\$605.00	
34" CORNER	$>\!\!<$			\$420.00	\$495.00	\$620.00	
42" CORNER	\geq	$>\!\!<$		\$440.00	\$515.00	\$640.00	

Add \$50.00 per showcase for Halogen lighting	\$
Add \$85.00 per showcase for LED lighting	\$
SUBTOTAL	\$
8.875% SALES TAX	\$
AMOUNT ENCLOSED	\$
COMPANY NAME	
BOOTH NUMBER	



ORDERS AND BOOTH LAYOUT DUE BY FEBRUARY 10, 2023

American Fixture & Display Corp.

Phone: (718) 463-2176 • Fax: (718) 463-4302

Email: orders@americanfixture.com • Web: americanfixture.com

Please complete company name, credit card information and booth layout located on the final pages. This is required to process your order.

White Deluxe Line



DELUXE LINE FEATURES:

- · Fluorescent lighting
- LED Lighting available for an additional \$85 per showcase
- · Brushed gold frame
- · White exterior
- · Mirrored sliding doors with lock
- · Glass sides
- Rear storage area with lock
- · Available in 4', 5' and 6' lengths and corner cases
- 38" high and 20" deep
- Showcases and corner cases are available in half vision and quarter vision only

SIZE	QUANTITY		ADVANCED	PRICE FOR ORDERS RECEIVED AFTER	SHOW SITE	TOTAL
OILL	HALF VISION	QUARTER VISION	PRICE	02/10/2023	PRICE	IOIAL
4 FOOT			\$425.00	\$500.00	\$625.00	
5 FOOT			\$425.00	\$500.00	\$625.00	
6 FOOT			\$425.00	\$500.00	\$625.00	
34" CORNER			\$450.00	\$525.00	\$650.00	

ONLINE ORDERING AVAILABLE VISIT AMERICANFIKTURE.COM	COMPAN
	DOOTLIN

Add \$85.00 per showcase for LED lighting \$
SUBTOTAL \$
8.875% SALES TAX \$
AMOUNT ENCLOSED \$
COMPANY NAME
BOOTH NUMBER

ORDERS AND BOOTH LAYOUT DUE BY FEBRUARY 10, 2023

American Fixture & Display Corp.

Phone: (718) 463-2176 • Fax: (718) 463-4302

Email: orders@americanfixture.com • Web: americanfixture.com

Please complete company name, credit card information and booth layout located on the final pages. This is required to process your order.

Standard White Line



FULL VISION SHOWN HERE

STANDARD WHITE FEATURES:

- · Fluorescent lighting
- LED lighting available for an additional \$85 per showcase
- · Aluminum frame
- · Matte white formica exterior
- · Sliding doors with lock (no mirrors)
- · Solid sides
- Rear storage area with lock in half and quarter vision cases
- Available in 4', 5' and 6' lengths and corner cases
- 38" high and 20" deep
- · Showcases are available in full, half and guarter vision
- Corner cases are available in half and quarter vision only

SIZE	FULL VISION	QUANT HALF VISION	QUARTER VISION	ADVANCED PRICE	PRICE FOR ORDERS RECEIVED AFTER 02/10/2023	SHOW SITE PRICE	TOTAL
4 FOOT				\$380.00	\$455.00	\$580.00	
5 FOOT				\$380.00	\$455.00	\$580.00	
6 FOOT				\$380.00	\$455.00	\$580.00	
34" CORNER	$\supset \subset$			\$400.00	\$475.00	\$600.00	

	Add \$85.00 per showcase for LED lighting \$	-
	SUBTOTAL \$	_
INE ORDERING	8.875% SALES TAX \$	_
INE ORDERING AVAILABLE AMERICANFIKTURE.COM	AMOUNT ENCLOSED \$	_
America	COMPANY NAME	_
	BOOTH NUMBER	

ORDERS AND BOOTH LAYOUT DUE BY FEBRUARY 10, 2023

American Fixture & Display Corp.

Phone: (718) 463-2176 • Fax: (718) 463-4302

Email: orders@americanfixture.com • Web: americanfixture.com

Please complete company name, credit card information and booth layout located on the final pages. This is required to process your order.

Accent Cube



ALUMINUM FRAME SHOWN HERE

ALUMINUM FRAME FEATURES:

- · Aluminum frame
- Standard matte white or textured designer gray formica exterior
- 3 fixed 50 watt lights
- LED lighting available for an additional \$45
- 18" wide x 18" deep x 70" high
- 18" wide x 18" deep x 18" high glass display area
- Hinged frameless glass door with lock
- · Storage area with lock

BRUSHED GOLD FRAME FEATURES:

- · Brushed gold frame
- White exterior
- 4 MR16 lights in pivoting fixtures
- LED lighting available for an additional \$45
- 18" wide x 18" deep x 70" high
- 18" wide x 18" deep x 18" high glass display area
- Hinged frameless glass door with lock
- Storage area with lock

STYLE	QUANTITY	PRICE	PRICE FOR ORDERS RECEIVED AFTER 02/10/2023	SHOW SITE PRICE	TOTAL
Aluminum Frame with White Exterior		\$400.00	\$475.00	\$600.00	
Aluminum Frame with Designer Gray Exterior		\$400.00	\$475.00	\$600.00	
Brushed Gold Frame with White Exterior		\$400.00	\$475.00	\$600.00	

Add \$45.00 per accent cube for LED lighting \$
SUBTOTAL \$
8.875% SALES TAX \$
AMOUNT ENCLOSED \$
COMPANY NAME
BOOTH NUMBER



ORDERS AND BOOTH LAYOUT DUE BY FEBRUARY 10, 2023

American Fixture & Display Corp.

Phone: (718) 463-2176 • Fax: (718) 463-4302

Email: orders@americanfixture.com • Web: americanfixture.com

Please complete company name, credit card information and booth layout located on the final pages. This is required to process your order.





ALUMINUM FRAME SHOWN HERE

CHOICES:

ALUMINUM FRAME

White: Aluminum frame with standard matte white formica exterior

Designer: Aluminum frame with designer gray formica exterior

BRUSHED GOLD FRAME

Brushed gold frame with white exterior

FEATURES:

- · Halogen lighting
- LED lighting available for an additional \$45 per tower
- 6" canopy
- 3 adjustable glass shelves
- · Clear glass on four sides
- Hinged framed door with lock
- 20" wide x 20" deep x 80" high
- 20" wide x 20" deep x 54" high glass display area

	QUANTITY				SHOW SITE	TOTAL
WHITE	DESIGNER	GOLD FRAME WITH WHITE	PRICE	RECEIVED AFTER 02/10/2023	PRICE	
			\$410.00	\$485.00	\$610.00	

	Add \$45.00 per tower for LED lighting \$
	SUBTOTAL \$
ONLINE ORDERING	8.875% SALES TAX \$
AVAILABLE VISIT AMERICANFIKTURE.COM	AMOUNT ENCLOSED \$
VISIT AMERICATIFIA I UNLICOTT	

COMPANY NAME_____

BOOTH NUMBER ___

ORDERS AND BOOTH LAYOUT DUE BY FEBRUARY 10, 2023

American Fixture & Display Corp.

Phone: (718) 463-2176 • Fax: (718) 463-4302

Email: orders@americanfixture.com • Web: americanfixture.com

Please complete company name, credit card information and booth layout located on the final pages. This is required to process your order.

Museum Pedestal



ALUMINUM FRAME SHOWN HERE

CHOICES:

ALUMINUM FRAME

Aluminum frame with standard matte white formica exterior

• BRUSHED GOLD FRAME

Brushed gold frame with white exterior

FEATURES:

- Halogen lighting (six bulbs)
- LED lighting available for an additional \$60 per museum pedestal
- 8" canopy
- · Glass doors with lock
- Storage area with lock
- 30" wide x 20" deep x 70" high
- 30" wide x 20" deep x 20" high glass display area

STYLE	QUANTITY	PRICE	PRICE FOR ORDERS RECEIVED AFTER 02/10/2023	SHOW SITE PRICE	TOTAL
Aluminum Frame		\$455.00	\$530.00	\$655.00	
Brushed Gold Frame		\$455.00	\$530.00	\$655.00	

Add \$60.00 per museum pedestal for LED lighting \$
SUBTOTAL \$
8.875% SALES TAX \$
AMOUNT ENCLOSED \$
COMPANY NAME
BOOTH NUMBER

ORDERS AND BOOTH LAYOUT DUE BY FEBRUARY 10, 2023

American Fixture & Display Corp.

Phone: (718) 463-2176 • Fax: (718) 463-4302

Email: orders@americanfixture.com • Web: americanfixture.com

Please complete company name, credit card information and booth layout located on the final pages. This is required to process your order.

Boutique Case



ALUMINUM FRAME SHOWN HERE

CHOICES:

ALUMINUM FRAME

Aluminum frame with textured designer gray formica exterior

BRUSHED GOLD FRAME

Brushed gold frame with white exterior

FEATURES:

- · Fluorescent lighting
- LED lighting available for an additional \$60 per boutique case
- 5" canopy
- Solid back or glass back
- · 3 rows of adjustable glass shelves
- · Glass doors with lock
- Storage area with lock
- 48" wide x 13" deep x 76" high
- 48" wide x 13" deep x 44" high glass display area

STYLE	QUAI SOLID	VTITY GLASS	PRICE	PRICE FOR ORDERS RECEIVED AFTER 02/10/2023	SHOW SITE PRICE	TOTAL
Aluminum Frame	JOLID	GLASS	\$485.00	\$560.00	\$685.00	
Brushed Gold Frame			\$485.00	\$560.00	\$685.00	

	Add \$60.00 per boutique case for LED lighting \$
	SUBTOTAL \$
ONLINE ORDERING AVAILABLE	8.875% SALES TAX \$
VISIT AMERICANFIHTURE.COM	AMOUNT ENCLOSED \$
	COMPANY NAME

OTAL \$ TAX \$ SED \$___ BOOTH NUMBER

ORDERS AND BOOTH LAYOUT DUE BY FEBRUARY 10, 2023

American Fixture & Display Corp.

Phone: (718) 463-2176 • Fax: (718) 463-4302

Email: orders@americanfixture.com • Web: americanfixture.com

Please complete company name, credit card information and booth layout located on the final pages. This is required to process your order.

Wall Case & See-Thru



WALL CASE

- · White formica exterior
- · Fluorescent lights
- LED top lighting available for an additional \$95 per wall case
- Available in 6' ft, 5' ft or 4ft lengths
- 18" deep x 84" high
- · Glass sliding doors

SEE-THRU WALL CASE

- · White formica exterior
- · Fluorescent lights
- LED top lighting available for an additional \$95 per see-thru
- 70" wide x 19" deep x 80" high
- · Glass sliding doors



STYLE	QL	JANTI'	TY	PRICE	PRICE FOR ORDERS RECEIVED AFTER	SHOW SITE	TOTAL
	4'	5'	6'		02/10/2023		
WALL CASE				\$505.00	\$580.00	\$705.00	
SEE-THRU WALL CASE	X	>>		\$530.00	\$605.00	\$730.00	

Add \$95.00 per case for LED lighting \$

AMOUNT ENCLOSED \$_____

ONLINE ORDERING

8.875% SALES TAX \$______

COMPANY NAME___

BOOTH NUMBER

ORDERS AND BOOTH LAYOUT DUE BY FEBRUARY 10, 2023

American Fixture & Display Corp.

Phone: (718) 463-2176 • Fax: (718) 463-4302

Email: orders@americanfixture.com • Web: americanfixture.com





Classic Case Line











SILVER V1 SHOWN HERE

SILVER V3 SHOWN HERE

SILVER V5 SHOWN HERE

SILVER V6 SHOWN HERE

SILVER TOV SHOWN HERE

		PRICE*	LE	LED LIGHTING			E LIGHTS	EXTRA SHELVES (\$10 PER CASE)	
TYPE QUANTITY	FOR ORDERS PLACED	TOP ONLY	TOP & SIDE LIGHTS \$130 PER CASE		(\$50 PER CASE)		IOIAL		
	401 111111	BEFORE 02/10/2023	\$45 PER CASE	GLASS SIDE	DOOR SIDE	GLASS SIDE	DOOR SIDE	(, , ,	
V1		\$520.00							
V3		\$520.00							
V5		\$545.00							
V6		\$520.00							
TOV (No Lights)		\$520.00	$>\!\!<$	><	>>	> <	$\supset <$	\searrow	

*\$75 per case late fee applies for all orders placed after 02/10/2023 ^^SEE NEXT PAGE FOR MORE DETAILS^^

	SUBTOTAL \$_	
	*LATE FEE (if applicable) \$_	
	8.875% SALES TAX \$_	
	AMOUNT ENCLOSED \$_	
COMPANY NAME		
BOOTH NUMBER		

ORDERS AND BOOTH LAYOUT DUE BY FEBRUARY 10, 2023

American Fixture & Display Corp.

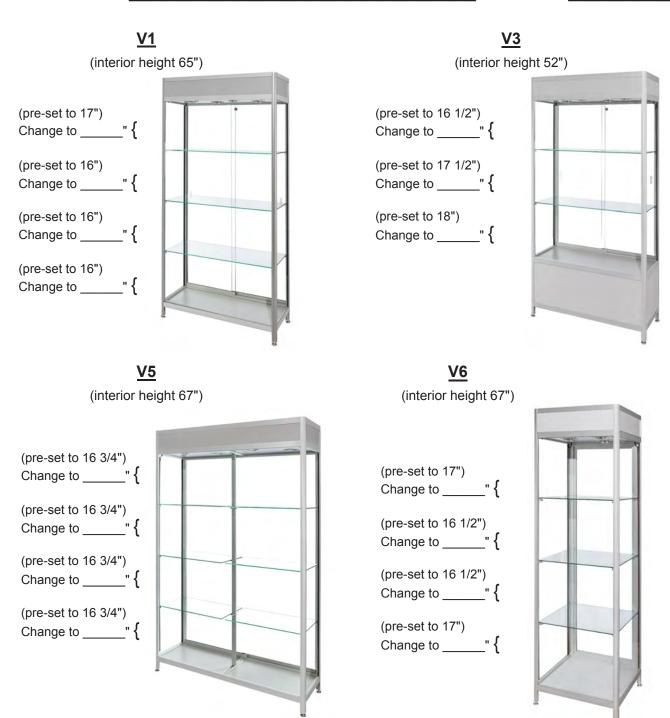
Phone: (718) 463-2176 • Fax: (718) 463-4302

Email: orders@americanfixture.com • Web: americanfixture.com

Please complete company name, credit card information and booth layout located on the final pages. This is required to process your order.

Classic Case Shelf Placement

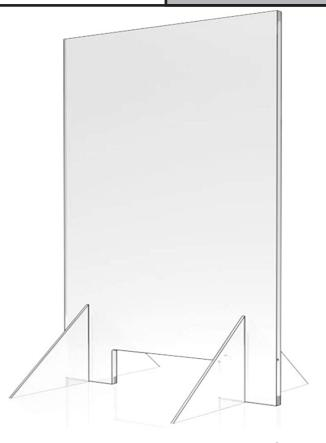
COMPANY NAME: ______ BOOTH #: _____



- Each of the glass shelves on the Classic Cases is adjustable. The shelf rests are **preset** at our warehouse at the approximate intervals shown above.
- If you would like us to alter the spacing of your shelves, please indicate your requirements above and submit this form along with your order no later than ten (10) days prior to the start of the show.
- Please understand that due to time constraints during show set up, we are unable to make changes on-site.



Plexi-Glass Shield



DYfZYVMZcf' d`UVNa Ybhicb' nci f'g\ck VVgY

FEATURES:

- 24" Wide x 30" High
- Pass Through By 4" High X 12" Wide

QUANTITY	ADVANCED PRICE	PRICE FOR ORDERS RECEIVED AFTER 02/10/2023	TOTAL
	\$95.00	\$115.00	

	SUBTOTAL \$	
	8.875% SALES TAX \$	
	TOTAL DUE \$	
COMPANY NAME		
BOOTH NUMBER		

ORDERS AND BOOTH LAYOUT DUE BY FEBRUARY 10, 2023

American Fixture & Display Corp.

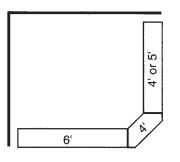
Phone: (718) 463-2176 • Fax: (718) 463-4302

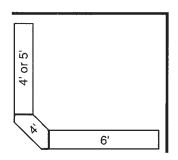
Email: orders@americanfixture.com • Web: americanfixture.com



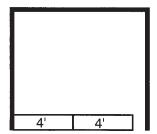
Sample Layouts

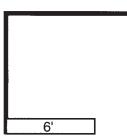
10 FOOT X 10 FOOT CORNER BOOTHS

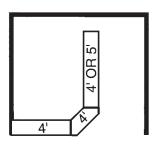


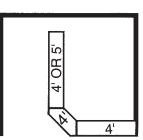


10 FOOT X 10 FOOT SINGLE BOOTHS

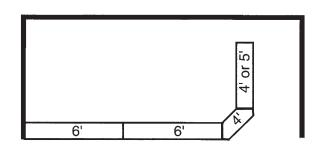


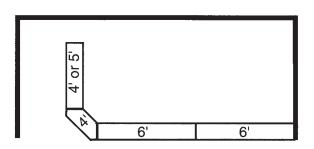


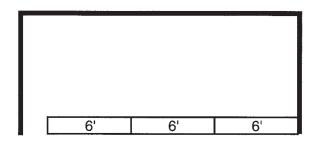


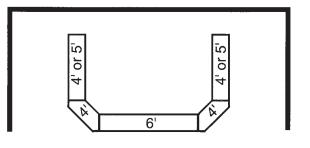


10 FOOT X 20 FOOT DOUBLE BOOTHS









American Fixture & Display Corp.



Available Styles



FULL VISION SHOWCASE



HALF VISION SHOWCASE



QUARTER VISION SHOWCASE



CORNER SHOWCASE



ELECTRICAL INFORMATION NON-LED LIGHTING

4' 25 Watts 5' 30 Watts 6' 40 Watts 34" Corner 20 Watts 5' 30 Watts 6' 40 Watts 34" Corner (Designer Line only) 30 Watts 42" Corner (Designer Line only) 30 Watts Designer (Halogen) 100 Watts 5' 120 Watts 6' 140 Watts 34" Corner 80 Watts 42" Corner 100 Watts Tower (Halogen) 200 Watts Museum Pedestal (Halogen) 300 Watts Museum Pedestal (Halogen) 300 Watts Boutique Case (Fluorescent) 84 Watts Wall Case & See-Thru Wall Case (Fluorescent) 60 Watts 5' 80 Watts 6' 80 Watts 80 Watts 80 Watts 80 Watts 80 Watts	Standard Case – White (Fluorescent)	
5' 30 Watts 6' 40 Watts 34" Corner 20 Watts Designer & Deluxe Case (Fluorescent) ** 4' 25 Watts 5' 30 Watts 6' 40 Watts 34" Corner 20 Watts 42" Corner (Designer Line only) 30 Watts 5' 120 Watts 6' 120 Watts 34" Corner 80 Watts 42" Corner 80 Watts 42" Corner 100 Watts Tower (Halogen) 200 Watts Museum Pedestal (Halogen) 300 Watts Multe & Designer 150 Watts Deluxe & Elite 140 Watts Boutique Case (Fluorescent) 84 Watts Wall Case & See-Thru Wall Case (Fluorescent) 60 Watts 6' 80 Watts 80 Watts 80 Watts	·	25 Watts
Designer & Deluxe Case (Fluorescent) 25 Watts 4' 25 Watts 5' 30 Watts 6' 40 Watts 34" Corner 20 Watts 42" Corner (Designer Line only) 30 Watts Designer (Halogen) 100 Watts 5' 120 Watts 6' 140 Watts 34" Corner 80 Watts 42" Corner 100 Watts Tower (Halogen) 200 Watts Museum Pedestal (Halogen) 300 Watts Multe & Designer 150 Watts Deluxe & Elite 140 Watts Boutique Case (Fluorescent) 84 Watts Wall Case & See-Thru Wall Case (Fluorescent) 60 Watts 6' 80 Watts 80 Watts 80 Watts		30 Watts
Designer & Deluxe Case (Fluorescent) 4'	6'	40 Watts
4' 25 Watts 5' 30 Watts 6' 40 Watts 34" Corner 20 Watts 42" Corner (Designer Line only) 30 Watts Designer (Halogen) 4' 100 Watts 5' 120 Watts 6' 140 Watts 34" Corner 80 Watts 42" Corner 100 Watts Tower (Halogen) White & Designer 200 Watts Deluxe & Elite 150 Watts Deluxe & Elite 140 Watts Boutique Case (Fluorescent) 4' 60 Watts 5' 60 Watts 6' 80 Watts 8'	34" Corner	20 Watts
4' 25 Watts 5' 30 Watts 6' 40 Watts 34" Corner 20 Watts 42" Corner (Designer Line only) 30 Watts Designer (Halogen) 4' 100 Watts 5' 120 Watts 6' 140 Watts 34" Corner 80 Watts 42" Corner 100 Watts Tower (Halogen) White & Designer 200 Watts Deluxe & Elite 150 Watts Deluxe & Elite 140 Watts Boutique Case (Fluorescent) 4' 60 Watts 5' 60 Watts 6' 80 Watts 8'		
5' 30 Watts 6' 40 Watts 34" Corner 20 Watts 42" Corner (Designer Line only) 30 Watts Designer (Halogen) 100 Watts 5' 120 Watts 6' 140 Watts 34" Corner 80 Watts 42" Corner 100 Watts Tower (Halogen) 200 Watts Museum Pedestal (Halogen) 300 Watts Accent Cube (Halogen) 150 Watts Deluxe & Elite 140 Watts Boutique Case (Fluorescent) 84 Watts Wall Case & See-Thru Wall Case (Fluorescent) 60 Watts 5' 60 Watts 6' 80 Watts 6' 80 Watts Classic Case – Silver & Brown (Halogen & Spotlight)		OF Motto
6' 40 Watts 34" Corner (Designer Line only) 30 Watts **Pesigner (Halogen)** 4' 100 Watts 5' 120 Watts 34" Corner 80 Watts 42" Corner 80 Watts 42" Corner 80 Watts **Tower (Halogen)** **Tower (Halogen)** **Designer (Halogen)** **Tower (Halogen)** **Designer (Halogen)** **Designer (Halogen)** **Designer (Halogen)** **Designer (Halogen)** **Museum Pedestal (Halog		
34" Corner (Designer Line only) 30 Watts		
A2" Corner (Designer Line only) 30 Watts		
Designer (Halogen) 100 Watts 5' 120 Watts 6' 140 Watts 34" Corner 80 Watts 42" Corner 100 Watts Tower (Halogen) 200 Watts Museum Pedestal (Halogen) 300 Watts Accent Cube (Halogen) 150 Watts Deluxe & Designer Deluxe & Elite 140 Watts Boutique Case (Fluorescent) 84 Watts Wall Case & See-Thru Wall Case (Fluorescent) 60 Watts 5' 80 Watts 6' 80 Watts Classic Case - Silver & Brown (Halogen & Spotlight)		
4' 100 Watts 5' 120 Watts 6' 140 Watts 34" Corner 80 Watts 42" Corner 100 Watts Tower (Halogen) Museum Pedestal (Halogen) 300 Watts Accent Cube (Halogen) White & Designer Deluxe & Elite 150 Watts Deluxe & Elite 140 Watts Boutique Case (Fluorescent) 84 Watts Wall Case & See-Thru Wall Case (Fluorescent) 60 Watts 4' 60 Watts 5' 80 Watts 6' 80 Watts Classic Case – Silver & Brown (Halogen & Spotlight)	42 Corner (Designer Line only)	30 Watts
4' 100 Watts 5' 120 Watts 6' 140 Watts 34" Corner 80 Watts 42" Corner 100 Watts Museum Pedestal (Halogen) White & Designer 150 Watts Deluxe & Elite 140 Watts Boutique Case (Fluorescent) 4' 60 Watts 5' 80 Watts 6' 80 Watts 6' 80 Watts Classic Case – Silver & Brown (Halogen & Spotlight)	Decignor (Halagon)	
5' 120 Watts 6' 140 Watts 34" Corner 80 Watts 42" Corner 100 Watts Tower (Halogen) Museum Pedestal (Halogen) 300 Watts Accent Cube (Halogen) White & Designer 150 Watts Deluxe & Elite 140 Watts Boutique Case (Fluorescent) 4' 60 Watts 5' 60 Watts 6' 80 Watts 6' 80 Watts Classic Case – Silver & Brown (Halogen & Spotlight)	<u>Designer</u> (Halogen) 4'	100 Watts
6' 140 Watts 34" Corner 80 Watts 42" Corner 100 Watts Tower (Halogen) Museum Pedestal (Halogen) 300 Watts Accent Cube (Halogen) 150 Watts White & Designer Deluxe & Elite 140 Watts Deluxe & Elite 140 Watts Boutique Case (Fluorescent) 84 Watts Wall Case & See-Thru Wall Case (Fluorescent) 60 Watts 5' 60 Watts 6' 80 Watts Classic Case – Silver & Brown (Halogen & Spotlight)		120 Watts
42" Corner 100 Watts Tower (Halogen) 200 Watts Museum Pedestal (Halogen) 300 Watts Accent Cube (Halogen) 150 Watts White & Designer Deluxe & Elite 140 Watts Deuxe & Elite 140 Watts Boutique Case (Fluorescent) 84 Watts Wall Case & See-Thru Wall Case (Fluorescent) 60 Watts 5' 80 Watts 6' 80 Watts Classic Case – Silver & Brown (Halogen & Spotlight)		140 Watts
Tower (Halogen) Museum Pedestal (Halogen) Accent Cube (Halogen) White & Designer Deluxe & Elite Boutique Case (Fluorescent) Wall Case & See-Thru Wall Case (Fluorescent) Wall Case & See-Thru Wall Case (Fluorescent) Classic Case – Silver & Brown (Halogen & Spotlight)	34" Corner	80 Watts
Museum Pedestal (Halogen) Accent Cube (Halogen) White & Designer Deluxe & Elite 150 Watts 140 Watts Boutique Case (Fluorescent) Wall Case & See-Thru Wall Case (Fluorescent) 4' 5' 60 Watts 5' 6' 80 Watts 80 Watts 80 Watts 80 Watts	42" Corner	100 Watts
Accent Cube (Halogen) White & Designer 150 Watts Deluxe & Elite 140 Watts Boutique Case (Fluorescent) 84 Watts Wall Case & See-Thru Wall Case (Fluorescent) 4' 60 Watts 5' 60 Watts 6' 80 Watts Classic Case – Silver & Brown (Halogen & Spotlight)	<u>Tower</u> (Halogen)	200 Watts
White & Designer Deluxe & Elite 150 Watts Boutique Case (Fluorescent) Wall Case & See-Thru Wall Case (Fluorescent) 4' 60 Watts 5' 6' 80 Watts 6' Classic Case – Silver & Brown (Halogen & Spotlight)	Museum Pedestal (Halogen)	300 Watts
White & Designer Deluxe & Elite 150 Watts Boutique Case (Fluorescent) Wall Case & See-Thru Wall Case (Fluorescent) 4' 60 Watts 5' 6' 80 Watts 6' Classic Case – Silver & Brown (Halogen & Spotlight)	Accent Cube (Halogen)	
Deluxe & Elite 140 Watts Boutique Case (Fluorescent) 84 Watts Wall Case & See-Thru Wall Case (Fluorescent) 4' 60 Watts 5' 80 Watts 6' 80 Watts Classic Case – Silver & Brown (Halogen & Spotlight)		150 Watts
Wall Case & See-Thru Wall Case (Fluorescent) 4' 5' 60 Watts 80 Watts 6' 80 Watts 80 Watts 80 Watts	· · · · · · · · · · · · · · · · · · ·	
Wall Case & See-Thru Wall Case (Fluorescent) 4' 5' 60 Watts 80 Watts 6' 80 Watts 80 Watts 80 Watts		0.434
4' 5' 60 Watts 80 Watts 6' 80 Watts 80 Watts 80 Watts	Boutique Case (Fluorescent)	84 Watts
4' 5' 60 Watts 80 Watts 6' 80 Watts 80 Watts 80 Watts	Wall Case & See-Thru Wall Case (Fluorescent)	
6' 80 Watts 80 Watts Classic Case – Silver & Brown (Halogen & Spotlight)	4'	60 Watts
80 Watts Classic Case – Silver & Brown (Halogen & Spotlight)		
Classic Case – Silver & Brown (Halogen & Spotlight)	6'	
	Classic Case Silver & Brown (Halagen & Spettight)	80 Watts
VI V3 V3	V1, V3, V5	200 Watts
V6 150 Watts	·	



ELECTRICAL INFORMATION LED LIGHTING

Standard Case – White 4' 5' 6' 34" Corner	33 Watts 42 Watts 49 Watts 26 Watts
Deluxe & Designer Case 4' 5' 6' 34"Corner 42"Corner (Designer Line only)	42 Watts 48 Watts 54 Watts 36 Watts 42 Watts

<u>Ultra Case</u> – 6000K		<u>Ultra Case</u> – 3000K	
4' 5' 6' 34" Corner 48" Corner	42 Watts 48 Watts 54 Watts 36 Watts 90 Watts	4' 5' 6' 34" Corner 48" Corner	12 Watts 15 Watts 17 Watts 9 Watts 16 Watts
Classic Case V1, V3, V5 V6			28 Watts 21 Watts
<u>Tower</u>			100 Watts
Museum Pedestal			36 Watts
Accent Cube			24 Watts
Boutique Case			84 Watts
Wall Case 4' 5' 6'			76 Watts 93 Watts 105 Watts
See Thru Wall Case			105 Watts



THE SHOWCASE PEOPLE

BOOTH LAYOUT DIAGRAM

PLEASE INDICATE YOUR BOOTH DIMENSIONS AND THE MANNER IN WHICH YOU WOULD LIKE THE SHOWCASES PLACED IN YOUR BOOTH(S). THIS COMPLETED LAYOUT IS REQUIRED TO CONFIRM YOUR ORDER.

	Back of Booth						LEN	NGTH	ł		feet							
									_									
		l	l		l	l	l	l	l	I	l	l	I		l	l	I	1 /

Front of Booth

EXHIBITOR NAME:		
BOOTH NO:	BOOTH DIMENSIONS (LENGTH x WIDTH)	FEET

ORDERS AND BOOTH LAYOUT DUE BY FEBRUARY 10, 2023 ULTRA LINE DUE BY FEBRUARY 3, 2023

Return Copy to: American Fixture & Display Corp.

Phone: (718) 463-2176 • Fax: (718) 463-4302

Email: orders@americanfixture.com • Web: americanfixture.com

SHOWCASE ORDER FORM

Please complete the following information and submit it along with your showcase selections and booth layout diagram (previous page).

CONTACT INFORMATION

COMPANY NAME:		
ADDRESS:		
CITY, STATE, ZIP CODE:		
POINT OF CONTACT NAME:		
EMAIL ADDRESS:		
PHONE:	FAX:	
BOOTH NO(S):		
PAYMENT INFORMATION		
DISCOVER / AMEX / VISA / MC #:		EXP DATE:
NAME ON CARD:	·······························	SEC CODE:

TERMS AND CONDITIONS OF RENTAL

SIGNATURE: _____ DATE:

American Fixture & Display Corp. and AFD Delaware, Inc. (together, the "Company") shall not be liable for failure to deliver the displays ("Company's Rental Property") or delays occasioned by causes beyond its control, including, but not limited to, strikes, lockouts, fires, flood, hurricane, war, acts of God, acts of terrorism, labor disputes, pandemics, epidemics, viruses, or delays or interruption of carriers and in no event shall be liable for consequential damages.

The Company shall have the right to charge the full rental price of the Company's Rental Property to the customer ("Lessee") on any orders (i) cancelled after the deadline date; or (ii) that have been delivered to the location of the rental, regardless of whether the event takes place.

Glass shelves must be properly installed by Lessee and not overloaded with merchandise. To avoid breaking of shelves, personal injury and damage to merchandise, the Lessee must use reasonable discretion in the amount of weight placed on the glass shelves. Installation and loading of the glass shelves is beyond the Company's control and the Company shall not be responsible for broken glass, damage of merchandise or personal injury related thereto.

In the event of any damage to the Company Rental Property during the rental period, ¬excluding normal wear and tear, the Lessee shall pay to Company, on demand, the full cost of repair or replacement of such damaged display cases. Lessee further agrees to accept full responsibility and liability, and Lessee shall indemnify, defend and hold harmless Company, for any injury to Lessee, for any damage to the property of Lessee, for any injury to any other person(s), for any damage to the property of any other person(s) and any other loss that may result through the use or misuse of the Company's Rental Property. Lessee agrees and acknowledges that Lessee is subject to additional charges if Lessee fails to return the Company's Rental Property to Company or fails to make the Company's Rental Property available to Company for pick-up at the time and date mutually agreed to by both parties.

Lessee agrees to accept full responsibility and liability, and shall indemnify, defend and hold harmless Company and its agents, employees, officers or directors from and against any and all liability, claims, demands (whether or not groundless, false, or fraudulent), costs, damages, losses, judgments, or awards, including legal and attorney fees, brought by a third party or parties and arising out of or in any way connected with any act or omission of Lessee or its employees or other persons.

The Company's Rental Property are rented for display purposes only and Company does not warrant the safety or security thereof. Company shall not be liable for contents, damage or breakage after the Company's Rental Property have been delivered.